
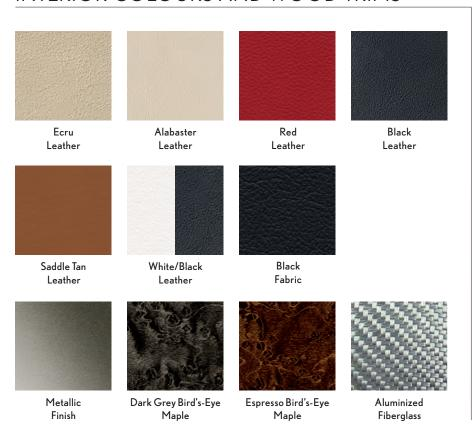
EXTERIOR COLOURS



INTERIOR COLOURS AND WOOD TRIMS



COLOUR AVAILABILITY

	Ecru Leather	Alabaster Leather	Red	Black Leather	Saddle Tan Leather	White/Black	Black Fabric
Starfire Pearl	-	•	4.	■*▲●	•		-
Mercury Metallic			•	•			
Mercury Grey Metallic		•		■*▲●			-
Tungsten Pearl		•	•	= *•			•
Obsidian		•	40	= 4 +	•	•	•
Starlight Black Mica				■*			•
Matador Red Mica		•		■*▲●		•	-
Fire Agate Pearl				•			•
Ultrasonic Blue Mica				= A		•	
Deep Sea Mica		•		•	•		
Metallic Finish				-			•
Dark Grey Bird's-Eye Maple			•	= ** •			
Espresso Bird's-Eye Maple	■ **	•			•		
Aluminized Fiberglass			A	A		A	

ISC

IS

▲ ISF

Visit our Web site and try on a colour. lexus.ca

^{*}IS 250 is standard with black sports cloth seating surfaces, except for select colours. Leather-trimmed seating surfaces are available. IS 350 is standard with leather-trimmed seating surfaces. Premium perforated leather seating surfaces are available on select IS Sedan models. **The woodgrain trim on the IS 250 AWD and IS 350 AWD is exclusive to the Luxury with Navigation Package. Colours and interiors are subject to change during model year. Please see your Lexus Dealer for details.

WHEELS IS and IS C

17-inch split-5-spoke alloy wheels **STANDARD** IS 250 AWD and IS 350 AWD IS 250 RWD



18-inch 5-spoke alloy wheels **STANDARD** IS C



18-inch split-5-spoke alloy wheels STANDARD IS350 RWD **AVAILABLE** IS 250 RWD A/T



18-inch 5-spoke alloy wheels **OPTIONAL** IS 250 RWD M/T ISC Special Edition

GENERAL IS and ISC

TYPE is Five-passenger luxury sport sedan

Four-passenger retractable hardtop luxury sport coupe¹⁷

CURB WEIGHT

1,600 kg/3,527 lb IS 350 RWD A/T 1,680 kg/3,703 lb IS 350 AWD A/T IS 250 RWD A/T 1,558 kg/3,435 lb **IS 250 RWD M/T** 1,567 kg/3,455 lb **IS 250 AWD A/T** 1,656 kg/3,651 lb 1,760 kg/3,880 lb 1,730 kg/3,814 lb IS 250 C A/T **1,742** kg/3,840 lb

BODY AND DIMENSIONS IS and ISC

HEADROOM front/rear

990/937 mm - 39.0/36.9 in (IS) 974/918 mm - 38.3/36.1 in (ISC)

SHOULDER ROOM front/rear

1,381/1,338 mm - 54.4/52.7 in (IS) 1,378/1,136 mm - 54.2/44.7 in (ISC)



WIDTH

1,800 mm/70.9 in

HEIGHT

1,415 mm/55.7 in (ISC) 1,425 mm/56.1 in (IS 250/IS 350 RWD) 1,440 mm/56.7 in (IS 250/IS 350 AWD)

IS

TRUNK CAPACITY

378 litres/13.3 cubic feet



OVERALL LENGTH

4,580 mm/180.3 in

IS C

TRUNK CAPACITY

306 litres/10.8 cubic feet (max, roof up)



WHEELBASE

2,730 mm/107.5 in

OVERALL LENGTH

4,635 mm/182.5 in

ENGINE IS and IS C

IS 350/IS 350 C

TYPE 60° V6, aluminum block and heads, direct and

port fuel injection

DISPLACEMENT 3.5 litres

VALVETRAIN Four cam, four valves per cylinder, with Dual

Variable Valve Timing with intelligence (Dual VVT-i)

COMPRESSION RATIO 11.8:1

HORSEPOWER AT RPM 306 hp @ 6,4007

TORQUE AT RPM 277 lb-ft @ 4.8007

EMISSION RATING Tier 2 Bin 5 Emissions Rating

IS 250/IS 250 C

TYPE 60° V6, aluminum block and heads, direct fuel

DISPLACEMENT 2.5 litres

VALVETRAIN Four cam, four valves per cylinder, with Dual

Variable Valve Timing with intelligence (Dual VVT-i)

COMPRESSION RATIO 12.0:1

HORSEPOWER AT RPM 204 hp @ 6,4007

TORQUE AT RPM 185 lb-ft @ 4,8007

EMISSION RATING Tier 2 Bin 5 Emissions Rating

PERFORMANCE IS and IS C

IS 350/IS 350 C

TOPTRACK SPEED IS 350 RWD 230 km/h^{7,8} IS 350 C + IS 350 AWD 227 km/h^{7,8} (electronically limited)

FUEL ECONOMY ESTIMATES 15350 RWD + 15350 C 10.7/7.3/9.2 L/100 km (city/highway/combined)

26/39/31 mpg¹⁰

IS 350 AWD 11.3/7.7/9.7 L/100 km $25/37/29 \text{ mpg}^{10}$

AERODYNAMIC DRAG COEFFICIENT 15350 0.28 IS350c 0.29

TURNING CIRCLE 15 350 10.2 m/33.5 ft

15.350 c 10.2 m/33.5 ft

IS 250/IS 250 C

 $225 \, km/h^{7,8}$ TOP TRACK SPEED IS 250 RWD A/T IS 250 RWD M/T 230 km/h^{7,8} (electronically limited) IS 250 AWD + IS 250 C A/T 210 km/h^{7,8}

IS 250 C M/T 215 km/h^{7,8}

FUEL ECONOMY ESTIMATES

(city/highway/combined) IS 250 RWD A/T + IS 250 C A/T 9.5/6.4/8.1 L/100 km

30/44/35 mpg¹⁰

11.2/7.2/9.4 L/100 km IS 250 RWD M/T + IS 250 C M/T

 $25/39/30 \text{ mpg}^{10}$

15.250 AWD 10.5/7.4/9.1 L/100 km

 $27/38/31 \, mpg^{10}$

AERODYNAMIC DRAG COEFFICIENT 15 250 0.28

IS250c 0.29

TURNING CIRCLE 15 250 10.2 m/33.5 ft

IS 250 c 10.2 m/33.5 ft

DRIVETRAIN IS and IS C

IS 350/IS 350 C

DRIVE WHEELS Rear-wheel drive (RWD), with standard Vehicle

Dynamics Integrated Management (VDIM)7

Available with All-Wheel Drive (AWD) 15350

Six-speed paddle-shift-sequential automatic TRANSMISSION

Electronically Controlled Transmission with

intelligence (ECT-i)

IS 250 / IS 250 C

DRIVE WHEELS Rear-wheel drive (RWD), with standard Vehicle

Dynamics Integrated Management (VDIM)7

Available with All-Wheel Drive (AWD) 15250

TRANSMISSION Six-speed manual transmission (standard with

IS 250 RWD + IS 250 C)

Six-speed paddle-shift-sequential automatic Electronically Controlled Transmission with intelligence (ECT-i) (Available with IS 250 RWD

+ IS 250 C, standard with AWD)

CHASSIS IS and IS C

IS 350/IS 350 C/IS 250/IS 250 C

SUSPENSION Front: Independent, double-wishbone with coil springs,

monotube gas-pressurized shock absorbers and hollow stabilizer bar

Rear: Independent, multi-link with coil springs, inverted monotube gas-pressurized shock absorbers

and stabilizer bar

Front/Rear: Sport-tuned suspension (Standard on IS 350 RWD, Optional on IS 250 RWD)

STEERING Electronic Power Steering (EPS) system

BRAKES Four-wheel power-assisted discs with four-sensor, four-channel Anti-lock Brake System (ABS), Electronic

Brake-force Distribution (EBD) and Brake Assist (BA)12

WHEELS AND TIRES Standard:

IS 250 AWD + IS 350 AWD 17-inch split-5-spoke alloy wheels with all-season tires

P225/45R17

IS 250 RWD 17-inch split-5-spoke alloy wheels with all-season tires

P225/45R17 (front), P245/45R17 (rear)

18-inch split-5-spoke alloy wheels with all-season tires

P225/40R18 (front), P255/40R18 (rear)

isc 18-inch 5-spoke alloy wheels with all-season tires

P225/40R18 (front), P255/40R18 (rear) Ontional:

18-inch 5-spoke alloy wheels with all-season tires

P225/40R18 (front), P255/40R18 (rear)

18 250 C + 18 350 C 18-inch 5-spoke alloy wheels with all-season tires P225/40R18 (front), P255/40R18 (rear)

WHEELS IS F



19-inch mesh type aluminum alloy wheels STANDARD



19-inch BBS forged aluminum alloy wheels
OPTIONAL

ENGINE IS F

TYPE 90° V8, aluminum block and heads,

direct and port fuel injection

DISPLACEMENT 5.0 litres

VALVETRAIN Four cam, four valves per cylinder,

with Dual Variable Valve Timing with intelligence (Dual VVT-i) and Electronic

Intake Valve Timing (VVT-iE)

COMPRESSION RATIO 11.8:1

HORSEPOWER AT RPM 416 hp @ 6,6007

TORQUE AT RPM 371 lb-ft @ 5,2007

EMISSION RATING Tier 2 Bin 5 Emissions Rating

DRIVETRAIN IS F

DRIVE WHEELS Rear-wheel drive with Sport Vehicle

Dynamics Integrated Management

(Sport VDIM)¹¹

TRANSMISSION Eight-speed, Sport Direct-Shift automatic

transmission with paddle shifters and

manual mode

PERFORMANCE IS F

TOP TRACK SPEED 273 km/h^{7,8}

(electronically limited)

(electronically limited)

FUEL ECONOMY ESTIMATES 13.0/8.5/11.0 L/100 km (city/highway/combined) 22/33/26 mpg¹⁰

AERODYNAMIC DRAG COEFFICIENT 0.30

TURNING CIRCLE 10.2 m/33.5 ft

GENERAL IS F

TYPE Four-passenger luxury sport sedan

CONSTRUCTION Welded-steel unibody
CURB WEIGHT 1,715 kg/3,780 lb

BODY AND DIMENSIONS IS F

HEADROOM front/rear with moonroof

946/932 mm - 37.2/36.7 in


SHOULDER ROOM front/rear

1,381/1,338 mm - 54.4/52.7 in



HEIGHT 1.415 mm/55.7 in

WIDTH 1.815 mm/71.5 in



CHASSIS IS F

SUSPENSION Front: Independent, double-wishbone with high-mount upper

arms, coil springs, monotube gas-pressurized shock absorbers

and hollow stabilizer bar

Rear: Independent, multi-link with low-mount upper arms, coil springs, monotube gas-pressurized shock absorbers and

stabilizer bar

STEERING Electronic Power Steering (EPS) system, vehicle speed-sensing

coaxial rack-and-pinion

BRAKES Four-wheel power-assisted discs manufactured by Brembo,®

with four-sensor, four-channel Anti-lock Brake System (ABS), Electronic Brake-force Distribution (EBD) and Brake Assist (BA)¹²

14.2-inch front, 13.6-inch rear ventilated discs

 $\textbf{WHEELS AND TIRES} \qquad 19\text{-inch split-5-spoke mesh type aluminum alloy wheels}$

P225/40R19 (front), P255/35R19 (rear)

Optional:

19-inch BBS forged aluminum alloy wheels with performance summer radial tires P225/40R19 (front), P255/35R19 (rear)

STANDARD LUXURY FEATURES

LUXURY AND CONVENIENCE

SmartAccess¹⁵ with push-button Start/Stop

Dual-zone automatic climate control with interior air filter (IS 350, IS 350 C include smog sensor and automatic recirculation mode)

Intuitive Climate Control (IS 250 C. IS 350 C)

Power tilt-and-telescopic steering wheel (IS 350 RWD, IS C, IS F)

Lexus Memory System with three settings to control power driver's seat (except lumbar), outside mirrors and steering wheel (IS C, IS F)

Power tilt-and-slide moonroof with one-touch open/close and sliding sunshade (IS 350 RWD, ISF)

Power-retractable folding hardtop (ISC)

Power windows with one-touch auto open/close feature (IS sedan, ISF)

Power windows with front one-touch auto open/close feature (ISC)

Remote-linked window and moonroof opening (if equipped)

Retained accessory power for windows and available moonroof

Electrochromic (auto-dimming) inside rearview mirror

Power door locks

Cruise control

Centre console with armrest, storage bin, USB and minijack input, and accessory outlet

Front-door storage pockets (foldable on IS sedan, ISF)

HomeLink®16 universal transceiver to operate compatible garage, gate,

home lighting and home security systems

Illuminated entry system with fadeout

Exterior glass with UV reduction

Dual chrome exhaust tips (Quad exhaust tips ISF)

Carpeted floor mats

SEATING AND TRIM

Metallic dash accents (IS sedan)

Woodgrain interior trim (ISC)

Aluminized fiberglass interior trim (ISF)

Sport fabric-trimmed seat surfaces (IS 250)

Leather-trimmed seat surfaces (IS 350, IS C) Leather-trimmed sport seat surfaces (IS F)

Leatner-trimmed sport seat surfaces (13

Leather-wrapped steering wheel

Adjustable driver's and front passenger's seats (IS 250 RWD)

 $8\mbox{-way}$ power adjustable (including lumbar) driver's and front passenger's seats (IS 350, IS C, IS F)

8-way power adjustable (including lumbar) driver's seat (IS 250 AWD)

Easy-entry power front passenger seat slide (ISC)

Heated front seats (IS 350, ISF), heated and ventilated front seats (ISC)

 $\label{thm:lemma:lemma:def} Height-adjustable\ headrests\ for\ all\ seats\ with\ foldable\ rear\ headrests$

(IS sedan and ISF, remote foldable on ISC)

COMMUNICATION, AUDIO and NAVIGATION

Lexus Premium Sound System with Automatic Sound Levelizer (ASL) and in-dash, single-feed, six-disc CD auto-changer, 13-speaker (IS sedan, IS F), 8-speaker (IS C)

Voice-activated HDD Navigation System¹ with backup camera² (IS 350 RWD, IS F)

In-glass antenna with FM-diversity system (IS sedan, ISF)

Integrated XM® Satellite Radio^{1,4}

USB and auxiliary iPod^{®5}/MP3/Windows Media Audio (WMA) port *Bluetooth*® capability⁶

INSTRUMENTATION AND CONTROLS

Steering-wheel-mounted audio and display controls

Electroluminescent instrumentation with startup sequence

Liquid-crystal multi-information console display

Illuminated interior electronic trunk-lid and fuel-filler door releases

STANDARD SAFETY AND SECURITY FEATURES

ACTIVE SAFETY

Four-wheel power-assisted disc brakes (Brembo® brakes on ISF)

Four-sensor, four-channel Anti-lock Brake System (ABS)

Vehicle Dynamics Integrated Management System (VDIM)¹¹ (IS sedan, ISC)

Sport Vehicle Dynamics Integrated Management System (Sport VDIM)¹¹ (ISF)

Vehicle Stability Control (VSC)¹¹

Traction Control (TRAC)

Brake Assist (BA)12

Electronic Brake-force Distribution (EBD)

Tire Pressure Monitor System¹³

Bi-Xenon High-Intensity Discharge (HID) headlamps with dynamic auto-levelling (IS 350, IS C, IS F)

Door courtesy lamps

Light Emitting Diode (LED) daytime running lights (IS 350, IS C, IS F)

Automatic on/off projector-beam headlamps with auto-off delay (IS 250)

Integrated foglamps

Headlamp washers (IS 350, ISC)

Water-repellent front-door glass

Variable intermittent windshield wipers with mist cycle (IS 250, IS 350 AWD, IS C)

Variable intermittent rain-sensing windshield wipers with mist cycle (IS 350 RWD, IS C, IS F)

Rear-window defroster with auto-off timer

Power-adjustable heated exterior mirrors with puddle lamps and integrated turn indicators (IS sedan, IS $\rm C$)

Electrochromic power-adjustable heated exterior mirrors with puddle lamps (ISF)

PASSIVE SAFETY

Driver's and front passenger's advanced airbag system (SRS) 14 with front passenger's twin-chamber airbag (SRS) 14

Front seat-mounted side airbags (SRS)¹⁴

Front and rear side curtain airbags (SRS)¹⁴

Driver's and front passenger's knee airbags (SRS)¹⁴

Three-point seatbelts for all seating positions, pre-tensioners with force limiters for front (all models) and outboard rear seats (IS sedan, ISF)

Automatic Locking Retractor/Emergency Locking Retractor (ALR/ELR) seatbelts for all passenger seating positions. Emergency Locking Retractor (ELR) only for driver's seat

Height-adjustable front shoulder belt anchors (IS sedan, ISF)

Child Restraint Seat (CRS) tether anchor brackets for rear outboard seating

Highly rigid body structure with front and rear crumple zones

Side-impact door beams

Reinforcements in pillars

Impact-dissipating upper interior trim (IS sedan, ISF)

Collapsible steering column

SECURITY

 $Vehicle \ the ft-deterrent \ and \ engine-immobilizer \ system$

Tool kit

Wheel locks

First aid kit

PACKAGES IS 250 RWD

LEATHER W/MOONROOF PACKAGE A/T

Leather-seat surfaces

Heated driver's and passenger's front seats

8-way power adjustable (include lumbar) driver's and front passenger's seats

Power tilt-and-slide moonroof

SPORT PACKAGE M/T

Includes Leather w/Moonroof Package plus:

Sport-tuned suspension

18-inch 5-spoke aluminum alloy wheels with P225/40R18 (front)

and P255/40R18 (rear) all-season tires

Aluminum sport pedals with rubber inserts

FSPORTPACKAGE A/T

Includes Leather w/Mooroof Package plus:

Sport-tuned suspension

18-inch 5-spoke aluminum alloy wheels with P225/40R18 (front)

and P255/40R18 (rear) all-season tires

Bi-Xenon High-Intensity Discharge (HID) headlamps

Light Emitting Diode (LED) daytime running lights

Premium leather F-Sport seat surfaces

Voice-activated HDD Navigation System¹ with backup camera²

Stainless steel F-Sport scuff plates

3-spoke F-Sport steering wheel

Power tilt-and-telescopic steering wheel

Rain-sensing windshield wipers

Front chin spoiler

Rear lip spoiler

Sport grille

Sport shift knob

Aluminum sport pedals with rubber inserts

PACKAGES IS 250 AWD

LEATHER W/MOONROOF PACKAGE

Leather seat surfaces

Heated driver's and passenger's front seats

8-way power adjustable (include lumbar) front passenger's seat

Power tilt-and-slide moonroof

TOURING EDITION

Includes Leather w/Moonroof Package plus:

Bi-Xenon High-Intensity Discharge (HID) headlamps with dynamic auto-levelling

LEATHER W/MOONROOF AND NAVIGATION PACKAGE

Includes Leather w/Moonroof Package plus:

Voice-activated HDD Navigation System¹ with backup camera²

LUXURY W/NAVIGATION PACKAGE

Includes Leather w/Moonroof and Navigation Package plus:

Premium leather seat surfaces

Woodgrain interior trim

Heated and ventilated front seats

Front illuminated "Lexus" scuff plates

Power tilt-and-telescopic steering wheel

Driver seat memory system

Rain-sensing windshield wipers

Power rear window sunshade

Bi-Xenon High-Intensity Discharge (HID) headlamps with dynamic auto-levelling

Light Emitting Diode (LED) daytime running lights

Headlamp washers

PACKAGES IS 350 AWD

MOONROOF AND NAVIGATION PACKAGE

 $Voice-activated\ HDD\ Navigation\ System^1\ with\ backup\ camera^2$

Power tilt-and-slide moonroof

LUXURY W/NAVIGATION PACKAGE

Includes Moonroof and Navigation Package plus:

Premium leather seat surfaces

Woodgrain interior trim

Heated and ventilated front seats

Mark Levinson® 14-speaker, 300-watt9 Premium Surround Sound Audio System³ with 7.1 architecture and in-dash, single-feed, six-disc DVD/CD auto-changer

Front illuminated "Lexus" scuff plates

Rain-sensing windshield wipers

Power rear window sunshade

Power tilt-and-telescopic steering wheel

Clearance and backup sensors

Driver seat memory system

PACKAGES IS C

NAVIGATION PACKAGE IS 250 C

Voice-activated HDD Navigation System¹ with backup camera²

Clearance and backup sensors

SPECIAL EDITION IS 250 C

Includes Navigation Package plus:

Red leather seat surfaces

Optional 18-inch 5-spoke alloy wheels

NAVIGATION PACKAGE W/MARK LEVINSON® PREMIUM AUDIO SYSTEM IS 350 C

Voice-activated HDD Navigation System¹ with backup camera²

Mark Levinson® 12-speaker, 270-watt⁹ Premium Surround Sound Audio System³ with 5.1 architecture and in-dash, single-feed, six-disc DVD/CD auto-changer

Clearance and backup sensors

SPECIAL EDITION IS 350 C

Includes Navigation Package w/Mark Levinson® Premium Audio System plus:

Red leather seat surfaces

Optional 18-inch 5-spoke alloy wheels

PACKAGE ISE

SERIES 2 PACKAGE

Mark Levinson® 14-speaker, 300-watt 9 Premium Surround Sound Audio System 3 with 7.1 architecture and in-dash, single-feed, six-disc DVD/CD auto-changer

Headlamp washers

Clearance and backup sensors

One wallet size smart card key

19-inch BBS forged aluminum alloy wheels

PERSONALIZE YOUR LEXUS





F-Sport performance exhaust system

F-Sport sway bars

IS	ISC	IS F
Block heater	Block heater	Block heate
Cargo net	Wind screen	Cargo net
Rear spoiler	Wheel locks	
Wheel locks		



ACCESSORIES

F-Sport sway bars

IS	ISC
1	1 \ (
10	

F-Sport carbon fibre engine cover F-Sport carbon fibre engine cover F-Sport performance exhaust system F-Sport performance exhaust system

F-Sport lowering springs F-Sport lowering springs

F-Sport performance big brake kit F-Sport performance big brake kit

F-Sport performance shocks F-Sport performance shocks

F-Sport guick shifter F-Sport quick shifter

F-Sport rear chassis member brace F-Sport shift knob

F-Sport shift knob F-Sport sway bars

THE BEST WAY TO FINANCE YOUR NEW IS - EASILY, QUICKLY, AFFORDABLY.

Lexus Financial Services does nothing but finance or lease Lexus vehicles; thus, we know financing and we know Lexus. Our interest rates are fully competitive and our terms flexible (up to 72 months). Since we offer Web services, you can: A: check out our rate; B: save time by getting credit approved on-line – before checking out the vehicle(s) of your interest. Finally, one-stop shopping (at all Lexus Dealerships) saves you time. We invite you to visit us at lexus.ca or call us at 1-800-26-LEXUS.

LEXUS CANADA. Every effort has been made to ensure the specifications and equipment shown are accurate based on information available at time of printing. In some cases, certain changes in standard equipment, options or product delays may occur, which would not be reflected in this brochure. Lexus Canada reserves the right to make these changes without notice or obligation. Your Lexus Dealer is the best source for up-to-date information.



c L u B Lexus invites you to join us in Club Lexus, a very exceptional compilation of services, offers, special events and pertinent information available only to Lexus owners. To register for Club Lexus, please visit lexus.ca or call 1-800-26-LEXUS.

